

INTERIM PLAN

March 2025

LOCAL GOVERNMENT REORGANISATION – GETTING IT RIGHT FOR DEVON -

Table of Content

Executive summary	Page 3
Introduction	.Page 5
Getting it right for Devon	.Page 6
Preliminary LGR options	.Page 11
The work we will do from April to November 2025	.Page 19
Barriers and challenges	.Page 28
Transition planning and continuity of service delivery	Page 29
Appendix A – Our Devon	Page 31



Executive Summary

The government has invited Devon's councils to explore new structures for local government and strategic arrangements for devolution. This is a once-in-a-generation opportunity to create a modern, efficient, and responsive system that delivers better services, clearer accountability, and stronger local leadership. By embracing change, Devon can build a fairer, more financially resilient local government, ensuring the county is well-prepared to meet future challenges.

Our focus is on getting this right for Devon, taking an evidence-based approach to assessing the best options, listening to all stakeholders and sharing information whilst future proofing our capacity to deliver high quality services for our residents. Financial resilience is paramount. Devon's councils face a combined budget gap of £180 million by 2028/29, reinforcing the need for reform. A new model offers the chance to eliminate duplication, simplify structures, and unlock efficiencies, ensuring resources are invested in frontline services rather than administration. Local accountability will be strengthened, with decisions made closer to communities, empowering residents to shape their future. Stronger alignment with public sector partners, including health, policing, and transport, will ensure better coordination and more joined-up services.

Over the coming months, we will conduct detailed assessments to identify the most effective model, backed by robust financial analysis and engagement with key stakeholders. We are committed to working in close partnership with district and unitary councils, MPs, public sector organisations, businesses, and local communities. Public engagement will be central, ensuring that any new structure reflects the needs and aspirations of Devon's residents.

We will co-design future local government and devolution arrangements with our partners, communities, and residents so that:

- Services are easier to access, with a single point of contact reducing confusion and bureaucracy.
- Support for our most vulnerable children is strengthened, bringing social care, education and SEND services together with housing and health services.
- Health and social care are better integrated, improving support for older people and those with complex needs.
- A unified approach to housing and planning enables the delivery of more affordable homes and sustainable development.
- Economic growth is strengthened through investment in skills, strategic job creation, and stronger business partnerships.

• Local democracy is enhanced, with clearer accountability and greater community engagement in decision-making.

This is a once-in-a-generation chance to get local government right for Devon - to enhance service delivery, improve democratic accountability, and provide stronger leadership. By embracing change, Devon can create a streamlined, effective system that makes decisionmaking simpler, reduces bureaucracy, and ensures local government is ready to meet the challenges of the future.

1. Introduction

1.1. Evidence based approach

Taking a decision of this importance, that will shape governance and services for future generations, requires thorough evaluation and detailed consideration. In this process, we will be guided by the evidence and data and what's best for our residents. We also want to discuss with our partners in the other Devon councils and public services how best we can design and deliver future public services that are more responsive, more efficient and better value for money for the residents of Devon. We've started this process, and it will continue over the coming months with the development of a full proposal and business case.

In this Interim Plan we set out our current position. It describes the existing model of local government, its governance, key indicators including the county's size and population, the relationship to other public services and the opportunities and key challenges ahead.

We also detail the work conducted to date and the work that will be undertaken over the coming months and how this will be done engaging and working constructively with partners.

We recognise that it is important that any future options are not purely financially driven, but that they also need to be based on a credible geography and a sense of place, ensuring that our residents have a voice in these early discussions.

We will set out the principles that will guide this work and some of the practicalities and challenges in undertaking it and we will highlight how delivery of existing council services will continue uninterrupted through this process.

2. Getting it right for Devon

Devon is a great place to live and work and people feel a sense of connection to their communities. We have beautiful countryside, including two national parks, stunning coastlines, an abundance of heritage with two historic cities, good schools and nationally recognised universities. We also have major challenges such as an ageing population placing huge pressure on public services, significant pockets of deprivation, low skills, low wages, and a need for more opportunities for our young people.

Set out in the appendix to this interim plan is a detailed socio-economic, demographic and health context that describes our area including key economic drivers, growth opportunities and constraints. It also provides the context of our current local government structure, headline financial positions including council tax base, staffing and electoral numbers. It describes our wider public sector infrastructure including the health system and the range of strategic partnerships across the area.

2.1. Context of the Devolution White Paper

On 5th February 2025, the Minister of State for Local Government wrote to Devon County Council, along with all Devon district councils and the neighbouring unitary councils, Plymouth City Council and Torbay Council. The Minister asked for interim plans for local government reorganisation (LGR), to be submitted to the Government by 21st March 2025. The government has set out, as part of a statutory invitation, the criteria that proposals for LGR must meet.

In responding to the Government's invitation, we are committed to working closely with other councils, our other public sector partners, town and parish councils, national parks, community and voluntary organisations, business and others. We have already begun discussions with other Devon councils and with a broad range of stakeholders within the county. We will engage with residents as proposals develop.

At this stage, there is no agreement between Devon local authorities on a single preferred proposal for unitary local government and a range of different options are being considered. The Government has made clear that interim plans can consist of a number of ideas or options and that anything submitted by 21st March 2025 is not a final decision point. Our interim plan provides information about a number of different options. The Government's feedback on these options will inform the development of a final proposal to be submitted by the new Council in November 2025.

2.2. Key considerations

The current two-tier system in Devon, alongside the existing unitary structures in Plymouth and Torbay, has served communities for many years. However, there are clear challenges that require consideration including financial pressures, service demand, and the need for greater integration of public services. Experience from other areas that have undergone reorganisation demonstrates that unitary models can:

- Simplify governance and decision-making.
- Improve service integration, particularly between social care, housing, and health.
- Achieve financial efficiencies through economies of scale.
- Achieve greater financial resilience through stronger balance sheets.

In considering the Government's criteria and our own aims in the process of local government reorganisation, any future model must:

- Be for a sensible economic area with an appropriate tax base, which does not create any undue advantage or disadvantage for one part of the area.
- Have appropriate scale, aiming for a population of 500,000 or more, to enhance resilience and capacity ensuring local government can withstand financial shocks, respond to service pressures, and operate efficiently in the long term.
- Deliver improved services creating structures that enable high-quality, accessible, and responsive local services. The Government has highlighted, in particular, the importance of considering the impacts of reorganisation for social care, children's services, SEND, homelessness and public safety.
- Achieve financial resilience providing a stable financial foundation that delivers value for money, eliminates duplication, and reduces overhead costs.
- Be locally accountable ensuring strong democratic engagement, with decisions made at the right level and which deliver neighbourhood empowerment.
- Align with wider public sector geography recognising that health, policing, transport, and economic partnerships operate at different levels and need coordination across boundaries.
- Develop a single 'local plan', increase housing supply to meet local needs while making sure development is in the right place and it is easier to secure investment from housing developers to pay for roads, schools and other vital infrastructure.
- Create services which can protect the county from the effects of climate change and natural events such as flooding or a pandemic.
- Support future devolution we view the creation of the Devon and Torbay Combined County Authority as the start of our devolution journey and will explore ways to broaden and deepen collaboration with neighbouring councils in a Mayoral Strategic Authority, as we seek greater resources and powers to be passed from Whitehall to Devon.

2.3. Capacity and Financial Resilience

Any new local government arrangement in Devon must ensure councils have the scale and resources to be financially resilient. A key risk in any transition is the cost of change, the pace and scale of financial benefit realisation, the impact on financial reserves, outstanding liabilities, and the ability to manage demand-led services such as social care and children's services. Existing financial pressures and commitments must be factored into any assessment of reorganisation. There should also be recognition of the impacts of partners' financial resilience in delivering council services, e.g. without effective partnerships with health, social care costs could not be contained.

Maintaining ongoing responsible and prudent management of assets, liabilities, investments and capital financing must support the overall objectives and viability of structural change, providing the best possible legacy for any successor local authority.

2.4. Cost Drivers and Efficiency Gains

Reorganisation presents opportunities for efficiencies, particularly through the reduction of duplication in back-office functions, senior management, the opportunity from economies of scale, and optimisation of physical assets and operating systems. Previous unitary transitions have demonstrated that efficiencies can be realised but require upfront investment and careful implementation.

2.5. Population Size and Government Guidance

The Government has indicated that unitary councils should ideally serve a population of at least 500,000 to ensure viability. In Devon, potential models would need to reflect this principle while ensuring local governance remains effective, with area arrangements and strong partnership working with town and parish councils.

2.6. Potential Risks – Disaggregation and Boundaries

One of the most significant risks in local government reorganisation is the fragmentation of services, particularly in areas such as children's services, adult social care, and waste management. A fragmented approach could lead to inefficiencies and increased costs if core services need to be split across multiple authorities and poorer outcomes for the residents of Devon.

Similarly, boundary considerations must align with community identity, travel-to-work patterns, and economic geographies. Changes that disrupt existing functional partnerships could create inefficiencies and undermine the effectiveness of local government.

2.7. Co-design with local partners, business and residents

Throughout any change process, we are committed to working closely with other councils, our public sector partners and key organisations in the county, including town and parish councils, community and voluntary organisations, and business. We will also engage with residents as proposals develop and see the involvement and input of local communities as important throughout this process.

In the last six weeks, we have more than 60 regular and informal discussions with local authority partners and key stakeholders including:

- DCC Leader and Chief Executive meetings with the 11 Councils
- Individual 1-2-1 meetings between Leaders and Chief Executives
- Local MPs 8 (Steve Race MP, David Reed MP, Martin Wrigley MP, Caroline Voaden MP, Rebecca Smith MP, Sir Geoffrey Cox MP, Ian Roome MP, Mel Stride MP's Senior Researcher)
- Earl of Devon
- DCC Leader and Chief Executive meetings with Torbay and Plymouth councils
- Meetings of Devon Chief Executives Group
- Weekly Chief Executive meetings with Torbay and Plymouth
- Meeting with the Police and Crime Commissioner
- Meetings with the Integrated Care Board and with local healthcare trusts
- 1-2-1 meetings of Chief Executive and Chief Executives of Local Health Care Trusts
- Meeting with the Devon Association of Local Councils representing over 400 town and parish councils
- Meetings of the Section 151 Officers across Devon and an agreement to data sharing.
- Chamber of Commerce, Confederation of Business Industry and the Federation of Small Business
- Dartmoor National Park and Exmoor National Park Authorities
- Higher Education Exeter University

Informal stakeholder feedback has been positive about local government reorganisation and the potential benefits that can be achieved in terms of efficiencies and improved customer service, and the aims set by Government and our own guiding principles. There is broad agreement that reform is needed to achieve financial resilience and deliver services that meet the needs of our residents now and in the future. There is a firm recognition of the importance of having robust and solid evidence to help develop the final submission made in November. At the same time, several stakeholders have raised concerns over the pace of change and maintaining services during the process.

Our health system partners, One Devon ICS, and the Police and Crime Commissioner are strongly supportive of simplified local government arrangements at the right scale and the opportunities for reform and stronger partnerships across regional systems that is offered through local government reorganisation. Our business representative organisations and Earl of Devon have highlighted the significance of the Devon identity and brand and having a sensible economic geography recognising regional connectivity and the right structure that can strengthen devolution arrangements. There was also a recognition of the importance of our history and culture and recognising this in the next stages of the process.

Our Association of Local Councils and National Parks have emphasised the need to be included in this process and the significance of their engagement to provide a local community voice and say in the changes planned. They have highlighted the opportunity to strengthen community empowerment with the right resources and decisions taken at a local level. We are delighted that both the Association of Local Councils and our two National Park Authorities are committed to co-designing and working on community and local representation as we move forwards with developing a full proposal.

We are committed to maintaining strong engagement and collaboration in future months as we review options and develop a detailed full plan. We will also carry out an extensive programme of public engagement to gain a strong understanding of the views of residents including their views related to place and identity.

3. Preliminary LGR Options Appraisal

3.1. Overview of approach

We have carried out a preliminary options appraisal, to review potential new local government arrangements and how they align to the criteria set by the Government for this process. All options considered to date have followed the guidance issued on 5 February 2025 and used district council boundaries as the building blocks for this initial work. We recognise that other options may emerge informed by further analysis and evidence and clarification from MHCLG particularly on size and boundaries.

At this stage we have identified five potential options and a baseline scenario.

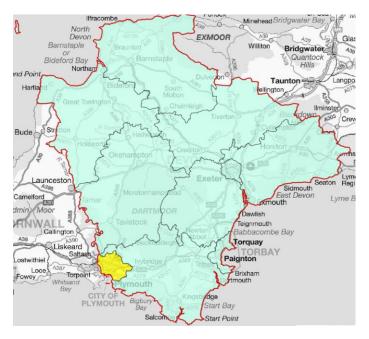
We have considered a single unitary council for the whole area of Devon, including Plymouth and Torbay administrative areas as a baseline scenario and not as an option we are considering at this stage. It has been the starting point to bench mark the following five options:

- 1. A two unitary model for Plymouth and Devon:
 - Plymouth, remains on existing boundaries;
 - Devon, includes Torbay, South Hams, West Devon, Teignbridge, Exeter, East Devon, Mid Devon, North Devon and Torridge.
- 2. A two unitary model based on North and South areas of Devon:
 - South Devon includes Plymouth, Teignbridge, South Hams and Torbay; and
 - North Devon includes Exeter, East Devon, North Devon, Torridge, West Devon and Mid Devon.
- 3. A two unitary model based on South West Devon and North East Devon:
 - South West Devon includes Plymouth, South Hams and West Devon; and
 - North East Devon includes Exeter, East Devon, Torbay, Teignbridge, North Devon, Torridge and Mid Devon.
- 4. A three unitary model of Plymouth, Greater Exeter and the rest of Devon:
 - Plymouth, remains on existing boundaries;
 - Greater Exeter includes Exeter, East Devon and Mid Devon; and
 - the rest of Devon includes Torbay, Teignbridge, North Devon, Torridge, South Hams and West Devon.
- 5. A three unitary model of Plymouth, North East Devon and South West Devon:
 - Plymouth, remains on existing boundaries;
 - North East Devon, includes Exeter, East Devon, Mid Devon, North Devon and Torridge; and
 - South West Devon, includes Torbay, South Hams, Teignbridge and West Devon.

3.2. Option 1

Two unitary authorities:

- Plymouth with existing boundary shown in yellow.
- Devon combining the areas of the current 8 districts and Torbay shown in green.

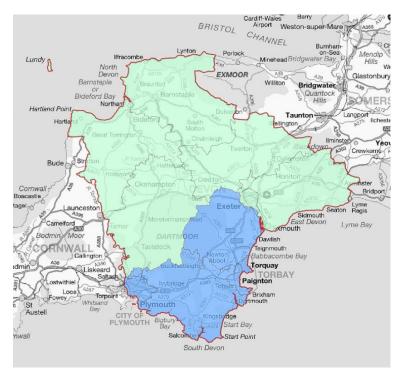


Indicator	Plymouth	Devon	England
Population: Total	268,736	972,893	-
Population aged 0-15	46,112 (17.2%)	151,697 (15.6%)	18.5%
Population aged 16-64	172,023 (64.0%)	565,920 (58.2%)	62.9%
Population aged 65+	50,601 (18.8%)	255,276 (26.2%)	18.7%
Population Change 2018-2023: Total	+ 3,047 (+1.1%)	+ 44,959 (+4.8%)	+3.2%
Population Change 2018-2023: 0-15	-546 (-1.2%)	+1,105 (+0.7%)	+0.9%
Population Change 2018-2023: 16-64	+612 (+0.4%)	+24,764 (+4.6%)	+2.7%
Population Change 2018-2023: 65+	+2,981 (+6.3%)	+19,090 (+8.1%)	+6.9%
Area Size (sq. km)	80	6,627	-
Population Density	3,366	147	434
Council Tax Base (all)	123,273	466,757	-
Gross Value Added	£6.97 bn	£24.46 bn	-
Gross Value Added per worker	£57,315	£59,972	£73,390
VAT Reg Business	6,280	42,820	-
VAT Reg Businesses per 100 people	2.3	4.4	4.1
Income deprived (%)	14.8%	10.8%	12.9%
Annual Housing Completions vs Target	25.1% (324/1,290)	59.9% (4,353/7,272)	62.1%
Average FT Salary to House Price Ratio	6.7 (£31.6k/£210.6k)	9.7 (£31.8k/£307.8k)	8.3 (£35.1k/£290.0k)

3.3. Option 2

Two unitary authorities in North and South Devon:

- South Devon, including Plymouth, Teignbridge, South Hams and Torbay shown in green.
- North Devon, includes Exeter, East Devon, North Devon, Torridge, West Devon and Mid Devon shown in blue.

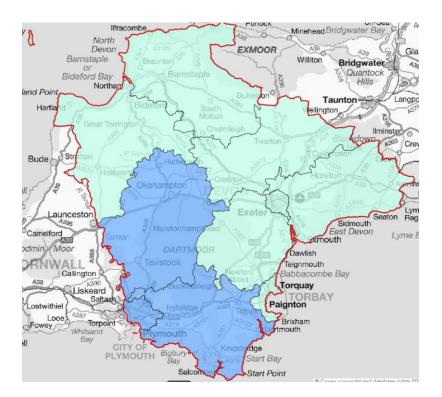


Indicator	North Devon	South Devon	England
Population: Total	605,492	639,137	-
Population aged 0-15	94,153 (15.5%)	103,656 (16.3%)	18.5%
Population aged 16-64	357,906 (59.1%)	380,037 (59.7%)	62.9%
Population aged 65+	153,433 (25.3%)	152,444 (24.0%)	18.7%
Population Change 2018-2023: Total	+34,239 (+6.0%)	+13,767 (+2.2%)	+3.2%
Population Change 2018-2023: 0-15	+1,196 (+1.3%)	-637 (-0.6%)	+0.9%
Population Change 2018-2023: 16-64	+21,058 (+6.3%)	+4,318 (+1.1%)	+2.7%
Population Change 2018-2023: 65+	+11,985 (+8.5%)	+10,086 (+7.1%)	+6.9%
Area Size (sq. km)	5,004	1,703	-
Population Density	121	374	434
Council Tax Base (all)	285,190	304,840	-
Gross Value Added	£16.65bn	£14.78bn	-
Gross Value Added per worker	£65,121	£53,984	£73,390
VAT Reg Business	27,610	21,490	-
VAT Reg Businesses per 100 people	4.6	3.4	4.1
Income deprived (%)	9.7%	13.5%	12.9%
	68.0%	40.9%	CO 10/
Annual Housing Completions vs Target	(2,946/4,332)	(1,713/4,230)	62.1%
Average ET Selery to House Price Potio	9.5	8.5	8.3
Average FT Salary to House Price Ratio	(£32.7k/£310.4k)	(£30.9k/£264.3k)	(£35.1k/£290.0k)

3.4. Option 3

Two unitary authorities in South West and North East Devon:

- South West Devon includes Plymouth, South Hams and West Devon shown in blue.
- North East Devon includes Exeter, East Devon, Torbay, Teignbridge, North Devon, Torridge and Mid Devon shown in green.

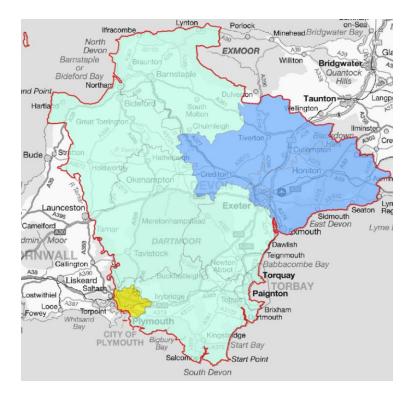


Indicator	North/East Devon	South/West Devon	England
Population: Total	786,143	407,210	-
Population aged 0-15	129,091 (15.7%)	68,718 (16.4%)	18.5%
Population aged 16-64	482,232 (58.6%)	255,711 (61.1%)	62.9%
Population aged 65+	211,974 (25.7%)	93,903 (22.4%)	18.7%
Population Change 2018-2023: Total	+36,884 (+4.7%)	+11,122 (+2.7%)	+3.2%
Population Change 2018-2023: 0-15	+640 (+0.5%)	-81 (-0.1%)	+0.9%
Population Change 2018-2023: 16-64	+21,214 (+4.6%)	+4,162 (+1.7%)	+2.7%
Population Change 2018-2023: 65+	+15,030 (+7.6%)	+7,041 (+8.1%)	+6.9%
Area Size (sq. km)	4,581	2,126	-
Population Density	180	197	434
Council Tax Base (all)	391,955	198,075	-
Gross Value Added	£21.03bn	£10.39bn	-
Gross Value Added per worker	£60,541	£57,111	£73,390
VAT Reg Business	34,415	14,685	-
VAT Reg Businesses per 100 people	4.2	3.5	4.1
Income deprived (%)	11.1%	12.9%	12.9%
Annual Housing Completions vs Target	58.5% (3,462/5,919)	46.0% (1,215/2,643)	62.1%
Average FT Salary to House Price Ratio	9.4 (£31.8k/£299.8k)	8.2 (31.9k/£261.0k)	8.3 (£35.1k/£290.0k)

3.5. Option 4

Three unitary authorities in Plymouth, Greater Exeter, and the rest of Devon:

- 1. Plymouth with existing boundaries shown in yellow.
- 2. Greater Exeter, including Exeter, East Devon and Mid Devon shown in blue.
- 3. Rest of Devon, including Torbay, Teignbridge, North Devon, Torridge, South Hams and West Devon shown in green.

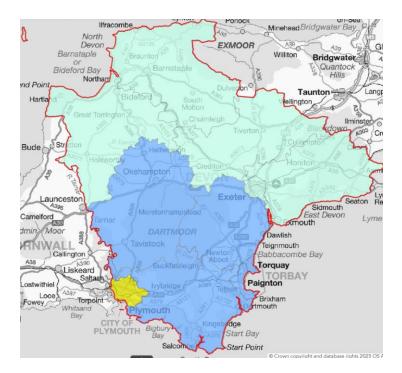


Indicator	Plymouth	Greater Exeter	Rest of Devon	England
Population: Total	268,736	377,365	595,528	-
Population aged 0-15	46,112 (17.2%)	58,488 (15.5%)	93,209 (15.7%)	18.5%
Population aged 16-64	172,023 (64.0%)	229,148 (60.7%)	336,772 (56.6%)	62.9%
Population aged 65+	50,601 (18.8%)	89,729 (23.8%)	165,547 (27.8%)	18.7%
Population Change 2018-2023: Total	+ 3,047 (+1.1%)	+25,598 (7.3%)	+19,361 (+3.4%)	+3.2%
Population Change 2018-2023: 0-15	-546 (-1.2%)	+1,727 (+3.0%)	-622 (-0.7%)	+0.9%
Population Change 2018-2023: 16-64	+612 (+0.4%)	+17,558 (+8.3%)	+7,206 (+2.2%)	+2.7%
Population Change 2018-2023: 65+	+2,981 (+6.3%)	+ 6,313 (+7.6%)	+12,777 (+8.4%)	+6.9%
Area Size (sq. km)	80	1,774	4,853	-
Population Density	3,366	213	123	434
Council Tax Base (all)	123,273	174,430	292,320	-
Gross Value Added	£6.97 bn	£11.80 bn	£12.65 bn	-
Gross Value Added per worker	£57,315	£75,653	£50,256	£73,390
VAT Reg Business	6,280	15,690	27,130	-
VAT Reg Businesses per 100 people	2.3	4.2	4.6	4.1
Income deprived (%)	14.8%	8.9%	12.0%	12.9%
Annual Housing Completions vs Target	25.1% (324/1,290)	70.7% (1,809/2,560)	54.0% (2,544/4,712)	62.1%
Average FT Salary to House Price Ratio	6.7 (£31.6k/£210.6k)	9.3 (£34.1k/£318.5k)	9.9 (£30.5k/£301.0k)	8.3 (£35.1k/£290.0k)

3.6. Option 5

Three unitary authorities in Plymouth, North East Devon and South West Devon.

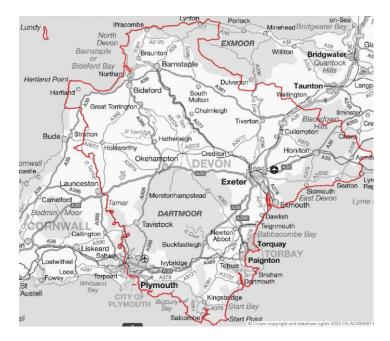
- 1. Plymouth with existing boundaries shown in yellow.
- 2. North East Devon, includes Exeter, East Devon, Mid Devon, North Devon and Torridge shown in green.
- 3. South West Devon, includes Torbay, South Hams, Teignbridge and West Devon shown in blue.



Indicator	Plymouth	North/East Devon	South/West Devon	England
Population: Total	268,736	546,738	426,155	-
Population aged 0-15	46,112 (17.2%)	85,572 (15.7%)	66,125 (15.5%)	18.5%
Population aged 16-64	172,023 (64.0%)	324,922 (59.4%)	240,998 (56.6%)	62.9%
Population aged 65+	50,601 (18.8%)	136,244 (24.9%)	119,032 (27.9%)	18.7%
Population Change 2018-2023: Total	+ 3,047 (+1.1%)	+31132 (+6.0%)	+13827 (+3.4%)	+3.2%
Population Change 2018-2023: 0-15	-546 (-1.2%)	+1453 (+1.7%)	-348 (-0.5%)	+0.9%
Population Change 2018-2023: 16-64	+612 (+0.4%)	+19608 (+6.4%)	+5156 (+2.2%)	+2.7%
Population Change 2018-2023: 65+	+2,981 (+6.3%)	+10071 (+8.0%)	+9019 (+8.2%)	+6.9%
Area Size (sq. km)	80	3,844	2,783	-
Population Density	3,366	142	153	434
Council Tax Base (all)	123,273	257,864	208,893	-
Gross Value Added	£6.97 bn	£15.74 bn	£8.72 bn	-
Gross Value Added per worker	£57,315	£68,085	£49,349	£73,390
VAT Reg Business	6,280	24,450	18,370	-
VAT Reg Businesses per 100 people	2.3	4.5	4.3	4.1
Income deprived (%)	14.8%	9.7%	12.2%	12.9%
Annual Housing Completions vs Target	25.1% (324/1,290)	67.8% (2,637/3,889)	50.7% (1,716/3,383)	62.1%
Average FT Salary to House Price Ratio	6.7 (£31.6k/£210.6k)	9.4 (£33.0k/£311.5k)	10.0 (£30.4k/£303.1k)	8.3 (£35.1k/£290.0k)

3.7. Baseline Scenario

A Unitary Devon Authority – combining Devon County Council. Torbay Council and Plymouth City Councils administrative areas.



Indicator	Unitary Devon	England
Population: Total	1,241,629	-
Population aged 0-15	197,809 (15.9%)	18.5%
Population aged 16-64	737,943 (59.4%)	62.9%
Population aged 65+	305,877 (24.6%)	18.7%
Population Change 2018-2023: Total	+48,006 (+4.0%)	+3.2%
Population Change 2018-2023: 0-15	+559 (+0.3%)	+0.9%
Population Change 2018-2023: 16-64	+25,376 (+3.6%)	+2.7%
Population Change 2018-2023: 65+	+22,071 (+7.8%)	+6.9%
Area Size (sq. km)	6,707	-
Population Density	185	434
Council Tax Base (all)	590,030	-
Gross Value Added	£31.43 bn	-
Gross Value Added per worker	£59,328	£73,390
VAT Reg Business	49,100	-
VAT Reg Businesses per 100 people	4.0	4.1
Income deprived (%)	11.7%	12.9%
Annual Housing Completions ve Target	54.6%	62.1%
Annual Housing Completions vs Target	(4,677/8,562)	02.1%
Average ET Selery to House Price Potio	9.0	8.3
Average FT Salary to House Price Ratio	(£31.8k/£286.8k)	(£35.1k/£290.0k)

3.8. Other potential options

- No change for Plymouth and Torbay, with a unitary across the Devon two-tier area. The Government has put both Plymouth and Torbay in scope for the reorganisation process although could choose not to pursue this, with change required only in the twotier area of Devon. In this scenario, only a single new council across the two-tier area would ensure unitary arrangements which meet the Government's criteria on population size. A proposal for a single unitary authority for the whole area covered by Devon County Council was proposed by the Local Government Boundary Commission for England in July 2008.¹
- Unitary authorities with expansion of boundaries involving a boundary review process. Plymouth City Council has made a public statement that this is their preferred option, extending to cover 13 parish areas. This is more aligned to the Government's population criteria although still falls beneath the 500,000 threshold and it would require a boundary review and consultation with local parishes.
- Other

We will consider any proposals that are put forward as part of the process by partner local authorities that meet the Government criteria along with any further options from the County Council's new administration following the County Council elections in May. All options developed at the next stage will consider any Government feedback and further clarity on scale, boundaries and timescales.

3.9. Initial analysis

At this stage it is not possible to determine the optimum solution that would be right for the residents of Devon, and more analysis and detailed work is required which is set out below in section 4.

¹ https://webarchive.nationalarchives.gov.uk/ukgwa/20221201172603/https://www.lgbce.org.uk/all-reviews/south-west/devon/devon-structural-review

4. The work we will do from April to November 2025

4.1. Evidenced and Collaborative Approach

Over the coming months, we will take on board Government's feedback to this Interim Plan and undertake extensive work to examine the viability of potential options, their financial resilience and potential risks alongside the opportunity for public service reform underpinned by local identity and all other considerations. From this process, we will identify the option that best meets the set criteria, and our own aims, and then develop a full proposal by the November deadline. We would aim to do this collaboratively with local authority partners and seek to build consensus where possible on a preferred option for the area.

We will also continue to engage with other local authorities that have moved to a single unitary structure to learn lessons both in transition and implementation but also in regard of the benefits and challenges the new structures may be facing.

4.2. Voice of local communities

We will co-design the full proposal, working closely with our partners in the public sector, particularly for example, the NHS, on proposals for adult and childrens social care arrangements and SEND Services and consider broader approaches to health and wellbeing. This approach is critical to support our ambitions and service improvement journeys and deliver better outcomes for residents, public service reform and potential efficiencies.

We view town and parish councils and our national parks as key partners in co-design, bringing the voice of communities into the process and together we will consider how local councils may choose to have a greater role in future arrangements. Moving to a single unitary structure presents opportunities to recognise local place identities and through a broader devolution and localism approach develop new models of community engagement and locality working that can genuinely empower our neighbourhoods. We will equally engage with the VCSE Assembly in accordance with our Civic Agreement to work in partnership to improve the life chances of people in our communities.

Depending on the future model being developed, we would aim to work collaboratively with all 8 District Councils and Plymouth and Torbay unitary councils on the future local government arrangements to ensure that all councils have a full role in the next stages of the process.

4.3. Financial modelling

We will review the options for change, considering their different financial risk profiles and financial challenges. Any new model of local government must be designed to achieve financial resilience and sustainability, providing a stable financial foundation for local government in Devon that delivers value for money, eliminates duplication, and reduces overhead costs.

Financial impacts would vary according to the proposed structure. Pooling finances, demand and differential tax base risks could create advantage or disadvantage with very different

financial risk profiles and financial sustainability challenges, with issues of scale potentially affecting financially sustainability. Smaller unitary authorities could be exposed to risk from the business rates reset and impacts from national funding reform which may see further grant funding redistributed based on deprivation, and future council tax equalisation.

Further work is needed to understand how budgets and funding would be aggregated or disaggregated under any of the two or three unitary authority options considered including the equalisation of Government grants and potential loss of scale.

Further work is needed to disaggregate countywide service costs to district areas to better quantify these risks and we have commissioned Pixel Financial Management to assist with this work based on 2025/26 settlement information.

4.3.1. Impact on People Services

We have commissioned Newton Europe to undertake research on people-based services which will help identify benefits and risks from aggregation and disaggregation of services and other issues. This work is critical to understanding the potential costs and diseconomies of disaggregating services which currently represent approximately 70% of net service costs across Devon. The analysis will cover all ages and include SEND, Childrens and Adults Social Care, Homelessness and Public Health.

4.3.2. Cost of Change and Scale of Efficiencies

We will work to estimate the costs of change and scale of efficiencies, the timing of these being realised, and how such transition costs could be funded. For example, the flexible use of capital receipts would be the contingency option and a mechanism to fund longer term, more fundamental transformation savings subject to business cases. Capital costs of transition and subsequent transformational change such as for service design, assets and systems optimisation, and service improvement will require investment that could increase borrowing costs. Further work is also needed on impacts on the workforce and associated costs from disaggregation.

4.3.3. Council tax harmonisation

Council tax harmonisation is a critical consideration in any local government reorganisation, ensuring fairness for residents while maintaining financial stability for the new authority(ies). Lessons from other local government reorganisations suggest that harmonisation can significantly impact both council revenues and taxpayer contributions.

Our approach to council tax harmonisation will be guided by the following principles:

• Equity for residents: A consistent and fair approach across all areas to avoid significant disparities in local taxation.

- Financial resilience: Ensuring that the transition does not unduly impact the financial position of the successor authority(ies) and secures a strong tax base for local services for the whole area.
- How to transition: Recognising that sudden changes to council tax rates can create financial strain for residents could require a phased approach however this would need to be considered against the risk of lost income that could undermine financial resilience of the new unitary structure.
- Provide time for efficiency savings from reorganisation to materialise, offsetting any initial shortfalls, whilst recognising that efficiencies will also be required to offset increasing pressures and demand.

Discussions with Government will be essential to agree on a harmonisation approach that balances financial sustainability with fairness for taxpayers. Further detailed modelling will be undertaken to assess the precise impacts of different scenarios before a final decision is reached.

4.3.4. Harmonisation of fees and charges

In addition to Council Tax harmonisation there will be a need to harmonise other fees and charges such as for specific refuse collection, planning applications, parking charges, leisure facilities or licensing. We will consider these issues in our detailed analysis in the next phase of activity and set this out in the full proposal submitted in November.

4.3.5. Policy and Funding Reforms

Full consideration will also be needed of the following policies and reforms and the impacts on the options considered. Assumptions and a clear rationale for these will need to be developed and we will work collaboratively with partners to agree a common set of assumptions, where possible. The scope of this work will include:

- Local Government Funding Reforms and Multi-Year Settlements
- Deprivation Methodology for investment and funding decisions
- The Comprehensive Spending Review
- SEND White Paper / Road Map
- Further Devolution Priority Programme Opportunities
- Review of Social Care by Dame Louise Casey
- Employment Rights Bill

4.3.6. Future public service reform opportunities

Reorganisation is an opportunity for major service reform both of council services, and through new alignment and partnership with the wider public sector. We have identified many opportunities to improve services and improve value for money. At a general level these include:

• Working together with partners across the whole county, we can bring together countywide strategies like adult social care and public health with local strategies such as leisure, housing and local plans.

- Simplifying future council services making them easier to access and use, for example, one front door, phone number and website replacing the current multitude of access points.
- Prevention should underpin the design of services in a unitary council, maximising the benefits of service integration in a single tier.
- Digital and data at large scale can underpin service delivery and facilitate preventative approaches. Effective use of data and insight will enable interventions to be targeted where they will achieve the most impact and will enable us to monitor and evaluate that impact, to improve services and overall value for money.
- Workforce resilience can be strengthened, through a reduction in local competition in an already challenging recruitment market, more consistent training and practice, along with broader career progression opportunities to enhance the employment offer.
- Artificial Intelligence can be used to support administration and service delivery to improve productivity and value for money.

4.3.7 Adult services

Local Government Reorganisation offers the opportunity to strengthen partnerships between adult social care with the NHS, addressing gaps that are created because Council and Health boundaries don't currently align. This will allow better planning, market management and commissioning.

It will improve strategic working and the ability to meet resident needs more holistically by bringing together housing, community services strengthening the prevention offer.

Integration of housing and social care will also strengthen how we plan for the whole population, enhancing planning for supported housing, extra care schemes, and accessibility in new developments. This will enable us to support people to continue to live good lives in their communities and maximise the use of existing housing stock.

Devon already has the foundations of effective Community-Based Support by expanding local care networks, this will reduce reliance on institutional care and empower service users.

It will enable significant digital transformation using predictive analytics, telehealth, and a unified digital care record to improve efficiency and outcomes for people.

A unitary model will allow us to create a stronger Ageing Population Strategy, enabling proactive planning to support independence, reduce hospital admissions, and improve service access.

4.3.8 Homelessness and Housing Services

Local Government Reorganisation presents an opportunity to transform homelessness services by integrating housing, social care, and health support under a single authority. A unitary model enables a coordinated approach to prevention, faster response times, and streamlined access to temporary and permanent accommodation. Improved data sharing across agencies will help identify at-risk individuals earlier, while better alignment with adult social care and mental health services ensures more effective long-term support. By reducing duplication and enhancing partnerships with the voluntary sector, a new unitary structure can deliver a more proactive, person-centred approach to tackling homelessness.

Bringing together strategic infrastructure, transport, school planning functions with local planning and housing services can help address the housing crisis across Devon, recognised by all 11 local authority partners. Options to join up functions would support a number of the recommendations identified in the nationally recognised Devon Housing Commission report and underpin current housing targets and delivery. The informal feedback we have received from the business community would support this opportunity. Examples of areas of reform include:

- Consistency across planning policies such as applying the relevant price paid for land rather than viability to support increasing house build numbers, and opportunity to develop a planning approach that can shape the types of housing brought forward.
- Working with the Devon and Torbay Combined County Authority develop a Devon-wide Housing Strategy and implementation approach.
- A common approach to recruiting and retaining planners and a skilled workforce.
- Single approach to use of public sector assets, across the whole public sector, including purchasing power on an acquisition strategy to support options for accommodating vulnerable individuals.
- Single approach to developing construction skills to underpin house building numbers.
- Local community engagement and opportunities to bring forward community land trusts and other community-led approaches, aided by developing neighbourhood empowerment models of delivery.
- Improved data sharing leading to accurate demand and forecasting assumptions consistently applied underpinning infrastructure planning and growth strategies.

4.3.9 Children's Services and SEND

A unitary structure across Devon would underpin securing and maintaining a permanent workforce and a single approach to supplementing this when needed with agency workers. Standard rates could lead to efficiencies across the system. Bringing together social services, education under a unitary structure, at the right scale with housing services would significantly improve supporting care leaver accommodation and transition planning. Bringing together leisure centres, with bus services, harmonised council tax systems and employment policies under a unitary structure would provide a single and consistent Local Offer easily accessed and understood, covering access to transport, housing, leisure and council tax exemptions to our young people, foster families and young carers. It would remove data sharing barriers between revenue and benefits and social services and improve the use of data and knowledge to underpin needs assessments for placements and sufficiency planning and help implement auto enrolment of free schools' meal, as two examples.

SEND sufficiency for families seeking both local placements close to home and placements that meet the needs of young people is one of the most challenging Local Government priorities facing both the County and across England. National reforms have been called for and will be recognised in an expected White Paper before July 2025. SEND will be a priority area for consideration in LGR.

4.4. Future governance

The Government is seeking early views on the proposed number of councillors for new authorities. In all the options appraised, a significant reduction in the number of councillors from the current arrangements will be achieved by removing representation at two tiers in the current Devon area. There are currently 328 district level councillors. The current number of councillors at the county and unitary levels shows significant variation in the average number of electors each councillor represents.

Council	Population/electorate	Councillors	Cllr: electorate
Devon	840,000	60	10,417
Plymouth	269,000	57	4,608
Torbay	139,500	36	2,872

We note from Local Government Boundary Commission and ONS data that 4,600 is the current average number of electors per councillor in unitary areas across England. However, the average current population size of unitary authorities at 265,000 is significantly smaller than the minimum population size of the unitary structure the Government is seeking to create in this process. It is therefore likely that larger councils will either require higher than average numbers of councillors, or that each councillor will have a significantly higher than average number of electors. The first scenario has an impact on costs, the second on representation. We would welcome the Government's further guidance on this point around balancing the need to achieve efficiencies in new arrangements, with the importance of effective representation and strong democratic governance.

On 25 February 2025, a workshop was facilitated for all Devon County Council Councillors, supported by our political group Leaders. This gave all councillors an opportunity to consider reorganisation, key issues and questions which would need to be addressed in the development of proposals.

All political Group leaders meet weekly at a Governance working group to consider the information gathered so far, pose questions and the information needed to enable further consideration of the ratio of elected members to the electorate.

This Group will continue to explore opportunities to grow localism by devolving resources, powers and decision making to town and parish councils where there is the will, capacity and capability to do so. We will continue to work collectively with town and parish councils and their representative body in Devon, the Devon Association of Local Councils. This work will also

consider the experiences and new arrangements in other areas that have recently moved to a unitary model.

In liaison with political group leaders, our Cabinet has adopted an inclusive, participatory approach to evidence gathering and assessment on this topic.

4.5. Strategic Authority arrangements

In establishing the Devon and Torbay Combined County Authority, we have demonstrated a collaborative approach to working with neighbouring councils, public sector partners and Whitehall. The council is already on the devolution journey and is now exploring the creation of a Mayoral Strategic Authority with Plymouth and Torbay. The council is committed to Cornwall Council joining our discussions at any time.

Strategic working with our neighbouring authorities is vital to achieve the council's aims to maximise our economic potential, deliver investment, and create a stronger and more sustainable economy. The council is already working through the combined authority to support high growth business sectors such as marine engineering, defence, photonics and digital, as well as Devon's traditional strengths of tourism, agritech and food production. Joint strategic working is also under way to address housing pressures, improve local transport and meet net zero ambitions.

A strategic authority across the whole of Devon and, potentially with Cornwall, would add significantly to the opportunity and potential of devolution. We have worked effectively across the three upper tier authorities and have a long tradition of collaboration with Cornwall at a sub-regional level. We will take forward these discussions in the coming months with our business education and public sector partners.

It will be important to ensure that the approach to the creation of a Strategic Authority aligns strongly with local government arrangements following the reorganisation process.

4.6. Safeguarding our heritage and culture

We are committed to ensuring that any future unitary local government structure reflects the historic and cultural identities of the county's diverse communities. As part of the reorganisation process, we will work collaboratively with local stakeholders, including town and parish councils, heritage organisations, and community groups, across our rural, coastal and urban geography to safeguard and celebrate the unique character of Devon's cities, towns, villages, and rural areas.

By incorporating a co-design approach to local governance, Devon will strengthen civic engagement, enhance place-based decision-making, and support the distinct traditions and identities that make each community unique. This will be achieved through a combination of strategic planning, tailored service delivery, and a commitment to preserving Devon's rich heritage while creating a modern, effective, and financially resilient system of local government.

4.7. Public and Stakeholder engagement

At our Council meeting of 9 January 2025, Councillors emphasised the critical importance of engaging with communities on local government reform and considering any proposals from the perspective of residents and service users. We plan to run a comprehensive exercise to seek public views on the reorganisation and to test residents' affiliation to place. During this time, we will focus on making sure that changes are right for local people, are developed collaboratively, and are implemented effectively. There is a dedicated space on our website where we will provide regular updates, and where residents and organisations can share their views with us and via their local Councillor. We take an inclusive approach to listening to residents such as those with experience of the care system and will make specific plans to include these cohorts in engagement exercises. We plan further engagement over the coming months including the following groups:

Stakeholder	Who	Why
Public	Residents, community leaders	Engagement, understanding,
		identity
District councils	Leader, CEO, S151	Future options, data, service
		design
Unitary councils	Leader, CEO, S151	Future options, data, service
		design
Staff	Key leads, front line workers	Service design
		Reassurance
Unions	All	Reassurance, staff messaging
MPs	All	Future options, service design,
		identity
Town and Parish Councils	Leaders, elected members,	Future options, service design,
	clerks & DALC	identity
Voluntary Community Sector	Sector Leaders, VCSE	Understand challenges,
	Assembly	service design, identity
Businesses –	CEO of major employers and	Understand challenges at
FSB/Chambers/CBI etc	Business Representative	present to growth,
	Organisations, including by	opportunities and future
	sector and place	options, identity
Police & Crime Commissioner		Future options, Service design,
		identity
Chief Constable		Future options, Service design
Health service	ICB, Local Care Partnerships	Future options, Service design
Rescue services -	CEOs	Future options, Service design
fire/ambulance		
Further and Higher Education	Vice Chancellors,	Support to young people and
and schools	Principal/heads	pathways to employment,
		training, future options and
		service design, identity
Environment Agency	Local lead	Future model

Dartmoor and Exmoor	Chief Executive, Board	Future model and options,
National Parks		service design and identity
Neighbouring unitary	Leaders/CEO	Cross border issues e.g. travel
authorities – Cornwall,		to work areas, devolution.
Somerset, Dorset		Exmoor regarding Somerset

5. Barriers and challenges

The Government asked for views on anticipated barriers and challenges to be addressed over the coming months which we have assessed as including:

- Reaching agreement in Devon as detailed above, currently, there is not agreement among the 11 councils in Devon on the form and structure of any future model of local government in the county. We will continue to seek to collaborate with all councils in this process through regular engagement, information sharing and in advancing the principles that will deliver better services to residents.
- Elections We will hold elections in May 2025. With changes at the election, combined with members not seeking re-election, there will be many new members of the council. Aside from the establishment of any new administration, it will take some time to induct new members and to ensure that they are fully briefed on the LGR process.
- Elected member support and good governance. The view of our current administration is that the options appraisal process should allow for the new administration to take an evidence-based view on which option best meets residents' needs. This is a significant factor in the approach we are taking at this stage and has implications for timelines.
- Possible boundary changes and timescales any proposals that do not remain within district council administrative boundaries could add complexity and time to the process of moving to a new unitary structure. Any proposed electoral arrangements will need to satisfy Boundary Commission requirements. We are seeking more clarity on the Boundary Commission process, and their capacity and timelines, to understand how this will align to the implementation of reorganisation.
- National funding reforms and assumptions local government funding reform due to take effect in the Comprehensive Spending Review from April 2026, including the delayed business rates reset. The current review of social care funding by Dame Louise Casey will also be potentially significant, along with the Employment Rights Bill.
- Demand and cost pressures particularly in adult social care, children and families, special educational needs and disabilities, home to school transport, homelessness/temporary accommodation, and national policy changes relating to all of these areas.
- NHS Settlement Locally there is increasing demand across childrens and adult social care and SEND services. Funding challenges within one part of the health and social care system has consequences for the other system partners, including the Police. Levels of funding within the NHS locally will hold direct impacts for local government and needs to be a key consideration in developing a new single local authority structure across Devon, including Plymouth and Torbay.
- MHCLG capacity all remaining two-tier areas in England have been invited to take part in the move to unitary government. This will create pressures on the lead department, MHCLG and indeed other relevant government departments, such as DHSC and DFE to support the reorganisation process.
- Sufficient information and time to consult with key stakeholders and communities.

6. Transition planning and continuity of service delivery

6.1. Capacity, Expertise and Resources

We have a small internal team, supported by external subject matter experts, that has been assembled to support the reorganisation process. This external expertise will cover a number of disciplines and provide knowledge of two-tier local government reorganisation, its financial information, structures and services; will support the development of the detailed full proposal; and support the definition of the design for delivering a model of local government for Devon.

This work will undertake an options appraisal and service design working in collaboration with the other Devon councils and public sector partners where possible. It will also seek to incorporate the work and recommendations of the Member governance group and other partners. It will operate in such a way that the public, businesses, other public sector partners can input into developing options in the coming months.

6.2. Capacity Funding

In terms of capacity funding for the work to be completed to develop a full proposal by November, this is yet to be finalised. Our approach would be to provide the leadership needed as part of business as usual for the Council. Capacity funding for additional costs incurred such as for the following in likely to be required:

- Technical Support on financial analysis
- Newton Europe and other expertise to support analysis on the impacts on people-based services
- Public engagement including events, web-based polls etc and
- Any legal and democratic support to develop Elected Member representations, potentially proposed boundary changes, parish-ing where parishes do not exist, and community structures including devolving decision making.

6.3. Indicative Implementation Costs

Work is being undertaken to understand the costs and benefits associated with reorganisation in Devon. The potential benefits must be robustly assessed and considered alongside the oneoff costs of delivering the changes. The costs of transition to any new structure will be considerable. Costs will include potential impacts of disaggregating services, workforce costs (redundancy and pension allowances), systems alignment, ICT, contract changes, estates and facilities, legal, professional and specialist support, communications, branding and training costs. We will consider payback periods as part of the evidence base as we move forwards and the potential benefits.

National research has been undertaken around the costs and benefits of local government reorganisation, whilst there is a body of evidence from those areas that have undergone reorganisation over recent years including from neighbouring authorities in Somerset, Cornwall and Dorset.

Devon has a population of over 1.2 million people, across 11 local authorities, which includes two existing unitary councils. Therefore, this will be a large and complex reorganisation

programme. From previous local government reorganisation, we know costs have been reported informally in national LGR network discussions as ranging from £20m to over £100m. We will confirm our view on the expected cost of implementation in our final submission to government in November.

6.4. Collaborative and Cost Sharing Approach

Where there is agreement, costs of the work required will be shared as appropriate across the councils in Devon whilst any funding made available by government will be utilised by this group with the agreement and authorisation of the respective leadership teams of the Devon councils. The Devon S151 and Chief Executive group would be the proposed forum where this is considered.

The work will be developed while not distracting the organisation and allowing it to focus on delivering business as usual. A 'check, challenge and development' approach will be applied which allows Members and the senior leadership team to provide shaping, development and influence the design, both during and at the conclusion phase of the options appraisal. These options will then be used for wider engagement and further refinement.

Our intention is to reach a democratically confirmed position before November in collaboration with local partners, and we hope that timely further feedback from MHCLG in response to this interim plan will assist us in doing so.

6.5. Continuity of service delivery

To ensure that services continue to be delivered and improved, a small core group of staff will focus on reorganisation, leaving the remaining staff and senior leaders to focus on continuing to deliver and improve services for the people of Devon.

Context

A.1 Our Devon

Devon is a great place to live and work with a good quality of life. Beautiful countryside, including two national parks, stunning coastlines, low crime rates, an abundance of heritage and culture, two historic cities, towns and villages, good schools and nationally recognised universities are just some of the many benefits enjoyed by our county. People feel a sense of connection to their place, and specifically to where they live, where many benefit from strong and thriving communities.

Devon sits at the heart of the South West, boasting a rich history, vibrant culture, and a diverse economy. The area is home to a world-renowned food and drink sector, a growing reputation as a global leader in environmental science, and—with its stunning landscapes—a well-earned status as a prime destination for visitors, learners, and investors alike, with 30 million tourist visits per year.

But the beauty of our county conceals major challenges we face both now and in the future; challenges that will simply increase in their scale over time. An ageing population will put huge pressure on public services whilst there are significant pockets of deprivation, low skills, low wages, and therefore there is a need for more opportunities, and improvements in public transport across the county which would help to reduce these impacts.

We face increased demand as younger adults with more complex needs represents 50% of the people we support. Ensuring sufficiency and resilience will become more challenging as demand continues to increase.

We face challenges in our natural environment including from climate change, such as erosion and flooding. We face challenges in providing opportunities for our young people and there has been sustained financial pressures on children's services but with improving outcomes. There is a critical shortage of affordable housing across the county, and this is felt most keenly by younger generations, vulnerable families and public sector workers. We face challenges around creating the conditions for sustainable economic growth with many of our businesses reliant on seasonal tourism and agriculture, whilst Devon has lower economic productivity per head than many parts of the UK.

Our vision is for a Devon where everyone can reach their full potential and live healthy, safe, lives. For Devon to meet these challenges, local government must play its full part and engage with public sector reform.

A.2 Geography and population of Devon

Devon has a mix of urban, coastal and rural characteristics. Its area is 2,590 square miles, it has dual coastlines extending approximately 435 miles, and a population density of just over 479 people per square mile, however this varies greatly across the county. According to the 2021 Rural Urban Classification, 33% of Devon's population is classed as rural, compared with 17%

nationally. 19% of the Devon population are also in rural areas distant from a major town or city (defined as no settlement with a population of 75,000+ within a 30-minute drive-time), compared to 6% nationally. This pattern also extends to the urban population with 19% of urban areas distant from a major town or city compared with 7% nationally. In terms of these major towns and cities, Devon has three sub-regional centres comprising 44% of the total population: Exeter, Plymouth and Torbay. These centres, together with fifteen further towns with over 10,000 population, mean that Devon has a mix of urban, coastal and rural characteristics.

Devon's population of 1,241,629 is divided on the following existing local authority areas:

Authority area	Population
Devon County Council	833,408
Torbay Council	139,485
Plymouth City Council	268,736

Devon's population grew by around by 4% or around 48,000 between 2018 and 2023, a faster rate than the average in England (3.2%). Such growth varies within the county. Eastern Devon has a fast-growing population, including of under 16s, whilst in some southern and western areas of Devon including Torbay and Plymouth the number of under 16s is declining.

Across all areas, Devon has an ageing population with 305,877 or 24.6% of the total population aged over 65. The average across England for those aged 65 or above is 18.7%. Between 2018 and 2023, Devon's elderly population grew faster than other age groups in the county – 7.8% vs 3.6% for those aged 16-64 and an increase of 0.3% for those under 15. Over the same period, Devon's ageing population grew faster than the average in England of 6.9%. Almost all of its projected population growth is of elderly persons outside the working age population. Longerterm population growth between 1981 and 2023 in Devon (25.3%) exceeded national growth (20.7%), and projected growth between 2023 and 2043 is expected to be higher in Devon (12.8%) than national growth (9.2%).

According to the 2021 Census, Devon is much less ethnically diverse than most areas of England with particularly low proportions of Asian (1.6% vs 9.6%) and Black (0.5% vs 4.2%) ethnic groups compared to England.

A.3 Wider Population Characteristics

Health, care and wellbeing

Within the One Devon Integrated Care system our priority target population cohort for health inequalities covers those living in areas in the 20% most deprived neighbourhoods nationally; individuals, families and communities experiencing rural and coastal deprivation; individuals, more vulnerable communities including homeless persons, migrants and those experiencing domestic abuse; and persons with severe mental illness and learning disability and neurodivergent conditions. Socio-economic deprivation is the strongest predictor of health outcomes and Devon has both hotspots of urban deprivation with the highest overall levels within Plymouth, Torbay and Ilfracombe, with hotspots in other urban centres including Exeter and Barnstaple. Many rural and coastal areas, particularly in North and West Devon experience

higher levels of deprivation, impacted by low wages and a high cost of living. Average life expectancy and healthy life expectancy (the number of years someone can expect to live in good health) are both much lower in more deprived communities. Within Devon there is a 15year gap in average life expectancy (Central Ilfracombe at 75 years vs Exmouth Liverton at 90 years) and a 20-year gap in average healthy life expectancy (Plymouth Devonport at 52 years vs Exe Estuary at 72 years). A larger gap for healthy life expectancy means people in poorer communities spend more years of their life in poor health as well as dying younger.

Devon has much lower mental health outcomes than the national average. A wide range of indicators from the Public Health Outcomes Framework highlight poorer mental health outcomes in the Devon area including higher suicide rates, self-harm admission rates, lower employment rates for people with mental health conditions, and lower levels of access to and usage of services. This pattern is reflected across the South-West Peninsula, where rural and coastal deprivation also contribute to mental health and wellbeing.

In relation to health and care activity within Devon during 2023/24 there were:

- 398,345 admissions to hospital
- 9,308 births
- 1,727 admissions to care homes
- 11,493 adults receiving long-term community social care support
- 2,529 carers receiving carer specific services
- 7,507 children in need (needing help and protection due to risks to development/health)
- 1,686 looked after children
- 1,230 child protection plans

A.4 Key economic indicators

Devon is an area with a strongly recognised external inward investment and visitor identity and brand. Its people identify strongly with both their local towns, cities and villages and with the wider county. It has an economy worth £31.4bn, the size of Manchester and larger than the economies of Edinburgh and Bristol.

Devon's economy is shaped by its coastlines, protected landscape, national parks, a large rural and agricultural area and a broadly spread and diverse manufacturing base across the county. The city of Exeter has a large travel to work area, which recognises the symbiotic relationship between the city and its hinterland, it is the most common destination by rail from areas up to 30 miles in all directions driven by commuting, education and retail. The city of Plymouth also has a strong influence upon its hinterland, but overall its impact is more concentrated within the city itself.

Devon has almost 50,000 VAT registered businesses providing over 500,000 jobs and grew at 21.4% between 2019 and 2022, making it a faster growing area than Cornwall, Bristol, Oxfordshire, Cambridgeshire, Berkshire, Milton Keynes, the City of London and Camden and Essex Thames Gateway.

Key economic hubs of note include Devonport Naval Base in Plymouth (the largest naval base in Western Europe), the Met Office based in Exeter and Exeter Science Park and Skypark, the

Universities of Exeter and Plymouth, the Rothamsted Institute (agricultural and land research) near Okehampton, Appledore as well multiple sites within the Plymouth and South Devon Freeport in Plymouth and its hinterland, focused around the marine and clean energy sectors, as well as defence.

Devon has a wealth of opportunities in terms of its offshore energy resource in the Celtic Sea off Northern Devon (one of the UK's largest offshore renewable energy resources) and the second largest Tungsten deposit globally at Hemerdon in the South Hams, forming part of the UK's critical minerals resource. It also has strong advanced manufacturing, digital and creative, agricultural, agritech, fishing and tourism sectors, with tourism attracting almost 30 million visits and supporting over £3.3bn of visitor spend annually.

Rural, urban and the coastal areas of Devon suffer from nationally significant levels of poverty, with parts of North Devon, Torbay and Plymouth amongst the 10% most deprived areas of England, and West Devon, Torridge and Torbay having among the lowest workplace-based wages of any authority in the country and with life expectancy in Ilfracombe among the lowest in the UK.

Nonetheless in most areas unemployment is below the national average, with productivity and earnings levels being of more concern. Social mobility and youth aspiration and progression are particular areas of concern, with around 40% of all young people leaving the area due to a lack of available housing and lack of attractive employment opportunities in many communities. The area faces significant challenges with skills and educational performance, with pockets of nationally significant educational need and some of the lowest Level 4 achievement rates in the country across its urban, rural and coastal areas.

A.5 Environment

Devon's stunning landscape, with its rolling hills, dramatic coast and winding rivers, has long been a source of inspiration. The county's natural beauty, historic, cultural, and ecological significance is reflected by its two National Parks (Dartmoor and Exmoor), five National Landscapes, two World Heritage Sites and the North Devon Biosphere Reserve.

The county's mix of habitats, such as its iconic hedgerows, ancient woodlands, orchards, heathlands, and parkland, supports internationally important populations of species, such as the European dormouse, European eel and greater horseshoe bat, and species that are not found anywhere else in the world, including the Lundy cabbage flea beetle.

Devon's coasts are home to diverse marine life, from nationally scarce pink sea fans to seals, dolphins, tuna and even whales becoming more frequent. The county is home to 15 Marine Conservation Zones, and the North Devon World Surfing Reserve recognises the area's outstanding coastal environment. Of Devon's 66 monitored bathing waters, 82% rated as 'Excellent' and 13% as 'Good'.

Devon's historic environment is equally remarkable, with a rich and distinctive tapestry of archaeological sites, historic buildings, towns, villages, and ancient landscapes. The county is notable for the density and quality of this heritage, with the Historic Environment Record referencing some 111,000 sites of interest, ranging in date from the Ice Age to the Cold War.

This includes nearly 1,700 nationally important Scheduled Monuments (over 5% of the English total), 21,600 Listed Buildings, 50 Registered Historic Parks & Gardens, and 10 Protected Wrecks. However, over 500 of these assets are on the national Heritage at Risk Register. The value of Exeter's Roman and medieval heritage is recognised in the designation of the walled city as one of only six Areas of Archaeological Importance in England. Dartmoor is one of the most important archaeological landscapes in Britain, with its numerous prehistoric stone rows, circles, burial cairns, settlements and field systems. While the international significance of the industrial heritage of the Tamar Valley is reflected in its World Heritage Site status.

However, Devon faces several environmental challenges. Many habitats are fragmented and threatened by pollution, invasive species, and climate change, which have contributed to huge losses of wildlife and habitat over the last century. Only 21% of Devon's rivers achieve good ecological condition and all fail on chemical pollution. Additionally, many of Devon's Sites of Special Scientific Interest (SSSIs) require improvement, as only 28% meet favourable condition. The steep topography leads to in excess of 40,000 properties being at risk of flooding from surface water. The county is unique in having two coastlines adding further risk from tidal flooding, as well as coastal erosion. With more frequent high-intensity rainfall events, hotter summers, warmer winters and continuing sea level rise, the impacts of climate change are being realised.

Greenhouse gas emissions are declining – 25% below 2010 levels – but not quickly enough to meet national targets. Per capita, annual greenhouse gas emissions are particularly high in the north and west of the county (about 9 tonnes) due to more reliance on private motorised transport, greater agricultural activity and more homes off the gas network in these areas due to their rural geography. This compares with 5.2 tonnes as the Southwest average, and just over 3 tonnes in Exeter.

Devon's environment is a vital asset for health and well-being, providing residents with important access to high-quality, wildlife and heritage-rich green spaces that support physical and mental wellness. It also serves as an outdoor classroom for our children, offering invaluable opportunities for learning and connection with nature. As the heart of the county's tourism industry, it attracts visitors while offering diverse recreational opportunities and enriching cultural heritage. With ongoing conservation and recovery efforts, this exceptional landscape can continue to be restored and thrive, ensuring its benefits for both residents and visitors for generations to come.

A.6 Planning and transport

Devon has a number of major national transport links including the M5 motorway and mainline rail links to London, Bristol and the Midlands. However, transport connectivity varies significantly across the County. Areas around Exeter, Plymouth and Torbay have relatively good road and rail and higher frequency public transport, while areas of south, west and northern Devon have poorer transport links and travel choices.

The greatest opportunities to expand active travel networks are in Devon's major growth areas. Cycling and walking infrastructure plans will enable developer contributions and new routes to promote active, healthier short-distance journeys for work, education, and leisure. In rural areas, ambitious plans for multi-use trail networks, building on successful trails like the Exe Estuary and Tarka Trail will support the local economy and be attractive to people walking, wheeling, cycling, and, where possible horse riding.

Bus is the most used form of public transport in Devon and Torbay, with 25 million passenger trips during 2023-24. Although bus usage was 15% higher before the pandemic, it is recovering. Physical and technology-based priority measures in economic centres like Exeter, Newton Abbot, and Barnstaple will improve bus reliability and journey times, including routes serving the market and coastal towns. Electric buses on 'showcase' routes in northern Devon, Exeter, Cranbrook and between Torbay Newton Abbot will further increase the bus passenger quality offer.

Significant investment has been made to create a railway resilient to the impacts of climate change, particularly between Dawlish and Teignmouth. Rail usage in Devon and Torbay is 50% higher than in 2010, which has led to capacity issues at peak times on some rail lines. Newer trains have been announced for the Dartmoor Line and North Devon Line, which will address overcrowding, improve comfort for passengers and deliver better rail performance. A new railway and three new 'Devon Metro' stations have been introduced in the Exeter area with Okehampton Interchange under construction and Edginswell and Cullompton planned.

Rural accessibility challenges means many Devon residents remain reliant on their cars. Travel choices have been improved with integrated bus and rail initiatives connecting communities like Lynton, Lynmouth, Combe Martin, Ilfracombe, Tavistock, and Salcombe to 'hub' rail stations in Barnstaple, Okehampton, and Totnes. The new Okehampton Interchange will also serve as a bus and rail hub for rural communities in West Devon, Torridge, and parts of Cornwall.

Road improvements have focused on the most economically significant routes. The M5 between Cullompton and Exeter suffers from performance issues at peak and seasonal times, risking economic growth plans and connectivity to the rest of the County and region. Investment on local roads is targeted at better connecting communities to the major road corridors and where it can unlock growth opportunities. Notable projects include the North Devon Link, A382 in Newton Abbot, Cullompton Town Centre Relief Road, Dinan Way in Exmouth, and the Spine Road at Plymouth and South Devon Freeport.

A.7 Housing

While the cost of a home in Devon is similar to the England average (£286,800 vs £290,000 in 2023), its residents earn considerably less (£31,800 vs £35,100 in 2023), leading to a higher average full-time salary to house price ratio (9.0 vs 8.3). Rental affordability in the South West region than is less than anywhere else in the country outside of London and the South East. The high costs of buying and renting homes, as well as a shortage of both social and private rented accommodation in rural and coastal areas, is impacting on the social and economic viability of Devon communities. Lack of access to affordable homes in rural areas means people are unable to remain in the area.

Measures of housing quality in Devon also reveal challenges in Devon, partly relating to the age of the housing stock. A total of 43% of the Devon population is in the most deprived 20% of areas nationally for the measure, and 69% is above the national average. Further to this, levels

of fuel poverty in Devon are higher, with 14.3% of households classed as 'fuel poor' vs 13.1% for England.

According to Local Authority Housing Statistics for 2022-23, there were 585,723 dwellings in Devon. There were 11,985 local authority-owned dwellings in Devon, concentrated in East Devon (4,159), Exeter (4,805), and Mid Devon (2,969). Further to this, 58,464 dwellings were owned by a private registered social housing provider, and 1,754 were owned elsewhere in the public sector. A total of 30,038 households were on the housing waiting list.

There are significant areas of growth around the new communities of Cranbrook in East Devon and Sherford in the South Hams, which is near Plymouth, as well as adjacent to South West Exeter in Teignbridge, with aspirations for further growth in other selected locations. Across Devon and Plymouth housing completions are below the national average. There are also issues across Devon related to the affordability of housing, which has knock-on impacts to local labour markets.

A.8 Current Governance/Structures/Staffing.

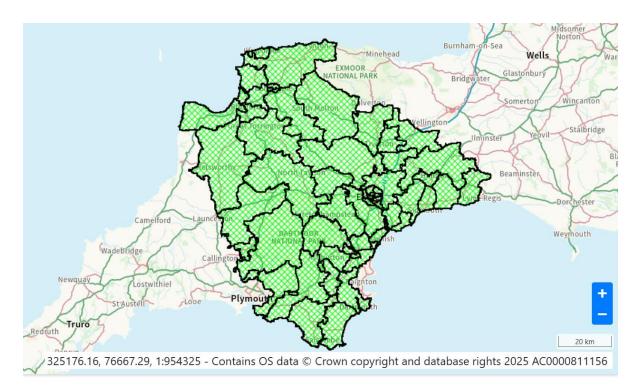
The current distribution of service responsibilities between the county and district councils dates to the 1974 reorganisation of local government. There is one county council and eight district councils. The unitary authorities of Plymouth City Council and Torbay Council were created in 1998.

The Devon and Torbay Combined County Authority involving the authorities within Devon and Torbay, but not Plymouth, is a recent construct which met for the first time on 19 March, 2025. But while the needs of the county's communities have changed dramatically in the past decades, the model of local democracy has been unchanged for 50 years.

A.8.1 Governance in Devon

In total there are 481 elected members across the 11 councils in Devon. The breakdown of councillors across existing local government structures is as follows:

• Devon County Council – 60 members. There are 58 electoral divisions of which 56 have one member, and two divisions have two members.



• Torbay Council – 36 members. There are 16 wards of which five have three members; 10 have two members and one has one member.

Map of Torbay wards https://www.torbay.gov.uk/council/voting-and-elections/wards

• Plymouth City Council – 57 members. There are 20 wards of which 17 are represented by three councillors.

Map of Plymouth wards https://www.plymouth.gov.uk/sites/default/files/2024-05/Councillor-Ward-Map-May-2024.pdf

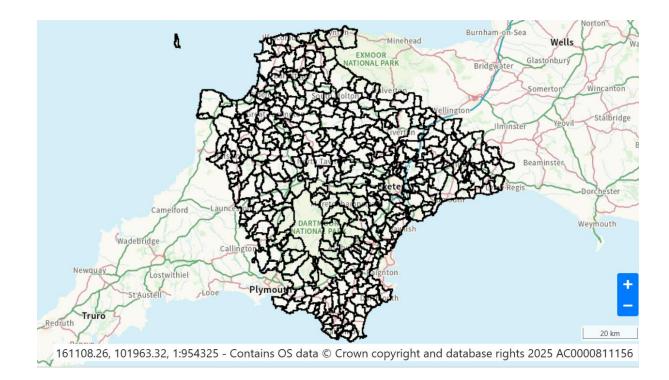
The breakdown of members across all councils is as follows:	

District	Number of members	Number of wards	
East Devon	60	30	
Exeter	39	13	
Mid Devon	42	22	
North Devon	42	25	
South Hams	31	20	
Teignbridge	47	24	
Torridge	36	23	
West Devon	31	18	
TOTAL	328	175	
Plymouth CC	57	20	
Torbay C	36	16	
Devon CC	60	58	

A.8.2 Other Governance

In Devon, there are over 400 parish and town councils, which vary greatly in size and the council tax they raise, and hence in the range of activity they undertake including the level of their precept.

Not all areas within Devon are parished. These include Exeter and Paignton and Torquay in the Torbay Council area.



There is a national park authority covering Dartmoor, created in 1997, which is the planning authority responsible for the unique environment and characteristics of the area. The Dartmoor National Park Authority area covers 350 square miles, with around 34,000 people living within its boundaries.

A total of 29% of the area covered by Exmoor National Park lies in north Devon, with the rest in Somerset.

A.8.3 Staffing

The 11 councils in Devon employ some 12,600 staff on the following basis:

Authority	Staff Numbers
Devon CC	5,260 (as at end of November 2024)
East Devon	540

Exeter	799	
Mid Devon	546	
North Devon	400	
South Hams	570 (combined with West Devon)	
Teignbridge	700	
Torridge	299	
West Devon	570 (combined with South Hams)	
Plymouth CC	2,517	
Torbay Council	1,022	
Total	12,653	

A.8.4 Budgets of Devon councils

The total net revenue spend budgeted across the 11 Devon councils was £2.07bn in 2024/25, the last year for which published, standardised data is available. The two largest elements of spend are employee costs and third party spend.

Funding of this £2.07bn net expenditure comprises £1.256bn from a range of government grants, retained business rates, and planned use of authority reserves. A total of £811m (39%) is raised through council tax precepts.

All 11 Devon councils face significant financial challenges to varying extents. The combined budget gap – the difference between estimated costs and funding – of Devon authorities is projected to increase year on year. The medium-term financial projections published by each authority vary, covering periods of between 2 and 5 years. Extrapolating available information indicates a potential projected funding gap of £180m by 2028/29.

The key financial risks more generally are:

- Demand and cost pressures particularly in adult social care, children and families, special educational needs and disabilities, home to school transport, homelessness/temporary accommodation, and national policy changes relating to these areas.
- Inflationary pressures driven by general inflation, national living wage growth, employment taxation, and supplier market sufficiency challenges.
- Dedicated Schools Grant High Needs Block (SEND) deficits, which cumulatively stands at £125m in Devon (DCC plus Plymouth and Torbay) as at March 2024.
- Changes in core spending power following the 2025 Comprehensive Spending Review, local government funding reform and the delayed business rates retention reset.
- Funding required for infrastructure arising from population growth, with linked considerations around borrowing capacity and debt.

A.8.5 Council tax

The combined council tax precepts of the 11 Devon authorities in 2024/25 total £811m. A further £25.6m is raised by town and parish councils across Devon.

The following table summarises the 2024/25 tax base and tax rate information for each billing area. It shows that in the current two-tier system the tax rates for county plus district authorities range from \pounds 1,882.45 (East Devon) to \pounds 1,977.26 (West Devon). Plymouth and Torbay unitaries are lower at \pounds 1,840.69 and 1,858.67 respectively.

				County /		
		Tax Base	Tax Base	Unitary	District	Combined
	Number of	Band D	÷	Band D	Band D	Band D
	Dwellings	Equivalents	Dwellings	Rate £	Rate £	Rate £
Devon CC	398,021	305,405	76.7%	1,715.67	-	-
East Devon	74,747	62,447	83.5%	1,715.67	166.78	1,882.45
Exeter	61,221	39,045	63.8%	1,715.67	180.37	1,896.04
Mid Devon	38,466	30,222	78.6%	1,715.67	232.16	1,947.83
North Devon	49,109	35,433	72.2%	1,715.67	210.39	1,926.06
South Hams	47,476	40,529	85.4%	1,715.67	190.96	1,906.63
Teignbridge	65,355	50,939	77.9%	1,715.67	196.41	1,912.08
Torridge	34,321	25,277	73.6%	1,715.67	189.50	1,905.17
West Devon	27,326	21,512	78.7%	1,715.67	261.59	1,977.26
Plymouth	123,273	75,389	61.2%	1,840.69	-	1,840.69
Torbay	68,736	47,374	68.9%	1,858.67	-	1,858.67
Totals	590,030	428,168				

A.8.6 Other public services in Devon

In the two-tier area of Devon, different types of councils are responsible for providing various services on behalf of their residents. From a delivery perspective this has an impact on how local government works with its key public sector partners in the county. The partners must each interact with representatives from all councils to ensure a consistent service experience is offered to the county's residents and businesses. Similarly, the 11 councils must build individual relationships with these key public partners.

The range of partnerships across the county and the sub-region clearly demonstrate a commitment to cross organisation working. However, the breadth and complexity of the networks that exist also highlights the sheer amount of work and relationship management that is needed to make these arrangements a success in a two-tier area.

The following all operate at county, sub-regional or regional level:

NHS Devon is the organisation responsible for most of the county's NHS budget and develops a plan to improve people's health and deliver care services. NHS Devon is one of 42 integrated care boards across the country and took over the statutory functions of clinical commissioning groups (CCGs) on 1 July 2022.

The One Devon Partnership, formerly known as the Integrated Care Partnership, is a new committee that includes a range of organisations, including councils across Devon, to drive integration by producing a strategy to join-up services, reduce inequalities, and improve people's wellbeing, outcomes and experiences. The partnership works closely with the county's three health and wellbeing boards in developing the strategy. The partnership also works with

and involves a wide range of other partners and sectors including primary care, carers, public health, housing and education.

Devon & Cornwall Police is accountable to the Police and Crime Commissioner for the Devon and Cornwall area and is responsible for crime prevention and enforcement across the whole of Devon, as well as the unitary council areas of Plymouth and Torbay. The force and Commissioner are important partners to the councils and, in addition to community safety roles, the force is an active member of the Joint Civil Contingencies Partnership. The police and Commissioner have been keen proponents of the benefits of working with other forces to increase scale economies and recognise the value of collaboration.

The Devon & Somerset Fire & Rescue Service is responsible for providing emergency response and fire prevention across the whole of Devon. The service was created through a merger in 2007 to deliver economies of scale to protect local service delivery across the two rural counties.

The Southwestern Ambulance Service NHS Foundation Trust is responsible for ambulance services across the whole Southwest region. This includes Devon, Somerset, the Isles of Scilly, Cornwall, Bristol, Gloucestershire, Dorset and Wiltshire.

In addition, the councils and public partners have developed successful local partnerships around important themes, in line with both national and local drivers. These strategic partnership arrangements are firmly embedded on a pan-Devon geography and demonstrate the value of collaboration.

A9 Local partnership working

Partnership working across Devon, between all local authorities, and with other parts of the public sector, community and business, is extensive, and a strong basis to work together towards local government re-organisation. Here we outline a range of the main current partnership arrangements:

- One Devon Integrated Care Board, a focus of collaboration between the NHS, all local authorities and community and voluntary partners, working to make the health system as strong and effective as possible.
- Health and Wellbeing Boards for Devon, Plymouth and Torbay these bring together leaders from the local health and care system, and councils, to look at people's health and social care needs as a single issue.
- Team Devon, which brings the county council, district councils, national park authorities and the Devon Association of Local Councils together to enable a joint approach to common issues and shared challenges, such as the housing crisis, accommodation for children in care, homelessness, financial vulnerability and water pollution. This informal partnership will be replaced from May 2025 by a formal Team Devon Joint Committee.
- Joint Civil Contingencies Partnership are responsible for providing the combined frontline local authority response to an emergency. The county council leads the partnership and has a duty civil contingencies officer arrangement in place providing cover seven

days a week. Each of the 11 councils has a separate civil contingencies officer to manage the response of their own organisation.

- Safer Devon Partnership this is the statutory partnership required under the Crime and Disorder Act and pulls together county, district and regional arrangements to oversee community safety across the county.
- Devon Safeguarding Children Partnership this brings together key statutory partners including the voluntary sector and representatives of children's voices to ensure that Devon children and young people are safeguarded and enabled to thrive.
- Torbay and Devon Safeguarding Adults Partnership provides strategic leadership for adult safeguarding across Torbay and Devon.
- The Peninsula Sub-National Transport Board, which the County Council is a member of.
- Trading standards, TS Connect, is commissioned jointly by Devon County Council, Torbay Council, Plymouth City Council and Somerset Council.
- Adopt South West, a regional adoption agency, was set up in 2018, and involving Somerset and Devon County Councils and Plymouth and Torbay Councils as partners.
- Inshore Fisheries Conservation Authority
- Devon and Torbay One Public Estate Partnership
- Devon Climate Emergency Partnership

This is not intended as an exhaustive list, and we will consider the alignment of partnerships as part of the further development of options for reorganisation.

A10 Devolution arrangements and strategic joint working

Team Devon is a partnership of local authorities, the county, districts and Torbay, with our partners and key stakeholders, working together to tackle shared challenges and seize opportunities for our communities. By collaborating, we align strategies, optimise resources and deliver services more effectively to improve the lives of residents and support local businesses.

Together, we have made significant progress in areas such as economic development, infrastructure planning, and public service delivery. By pooling expertise and resources, we have been able to coordinate responses to major challenges, ensuring that our region benefits from a joined-up approach. This has strengthened our ability to advocate for Devon and Torbay at the national level and attract investment into our communities.

Building on this strong foundation, with the Government's support, we have now established the Devon and Torbay Combined County Authority to take greater control of our region's future. A key ambition of the Combined County Authority is to maximise economic potential and support local businesses. Despite having nearly 50,000 businesses providing around 473,000 jobs, our region's productivity remains below the UK average. To close this gap, we will focus on developing a skilled workforce, securing new investment, and ensuring that education and training align with local industry needs. Devolving adult education functions will help us better equip people with the skills needed to access high-value jobs, strengthening our economy for the long term.

Supporting businesses is at the heart of our plans. Through the Combined County Authority, we will deliver investment with strong local democratic accountability, provide a clear and influential voice for businesses and skills representatives, and make it easier for businesses to access advice and support. By backing high-growth sectors alongside our region's traditional strengths, we aim to create a more productive, sustainable, and higher-wage economy that benefits everyone.

By working together through the Devon and Torbay Combined County Authority, we are creating a stronger, more prosperous future. We are committed to driving economic growth, improving infrastructure, supporting businesses, and ensuring that local people and communities have a real say in decisions that affect them. This is a vital step towards securing more investment, creating better jobs, and delivering lasting improvements for Devon and Torbay.

Building on our work to date, we are continuing discussions towards establishing a Mayoral Strategic Authority across the whole of Devon and, potentially, with Cornwall, if they choose to join us.